



King Island Council 2005 election report

Table of contents

Local Government Elections in Tasmania Report on the 2005 King Island Council Election List of Councillors following the 2005 elections Councillor results Mayor and Deputy Mayor results

Local Government Elections in Tasmania

Every two years elections are held in all 29 councils for the positions of mayor and deputy mayor and half the councillor positions. Where required, by-elections are held concurrently for vacancies that have occurred since the last elections.

The Tasmanian Electoral Commission (TEC) supervises the conduct of elections in accordance with the *Local Government Act* 1993. Elections by postal ballot have been held in 1994, 1996, 1999 (deferred from 1998), 2000, 2002, 2005 (deferred from 2004) with the next elections due in October 2007.

Since 2000 mayors and deputy mayors are elected directly by the electors in all municipal areas. Previously, in most councils, mayors and deputy mayors were elected by the councillors at the first meeting of a new council.

Candidate information booklets and complete election results for the state are available from the TEC and are posted on the TEC website www.electoral.tas.gov.au.

2005 Election timetable	
Notice of election published	Saturday 10 September
Electoral rolls closed	6 pm Thursday 15 September
Nomination period	12 September— 12 noon on 26 September
Nominations closed	12 noon Monday 26 September
Nominations announced &	
draw for ballot paper positions	12 noon Tuesday 27 September
Ballot material delivered to electors	11–14 October
Polling period	11–25 October
Close of poll	10 am Tuesday 25 October

Casual vacancies

Casual vacancies are filled by recount where possible, unless the vacancy occurs within 6 months of a forthcoming election. Only unelected candidates from the relevant election may contest a recount. A candidate elected at a recount serves until the next council election. If a recount is not possible, a by-election is held—with the candidate elected to serve for the remainder of the term of office of the original councillor.

Elector polls

A council may hold an elector poll on any issue it determines. It may also be required to hold an elector poll following petitions from electors in accordance with Part 6 of the Act. A council is not bound by the result of an elector poll.

Electoral system

Voting in Tasmanian local government elections is not compulsory.

Elections for councillor positions are conducted using a system modelled on the Hare-Clark method of proportional representation used in Tasmanian House of Assembly elections.

Mayoral and deputy mayoral elections use a preferential system similar to that used for Tasmanian Legislative Council and Federal House of Representatives elections.

Bruce Taylor ELECTORAL COMMISSIONER January 2006

Report on the 2005 King Island Council Election

Elections were held for the positions of Mayor and Deputy Mayor for 2 year terms, and 5 Councillors for 4 year terms.

For the 2005 Local Government elections, 1247 King Island electors were enrolled, comprising 1152 (92.38%) from the State House of Assembly roll and 95 (7.62%) from the General Manager's roll.

The percentage of King Island electors returning their ballot papers was 78.91\%, in comparison with 58.52% statewide.

Candidates at the 2005 elections

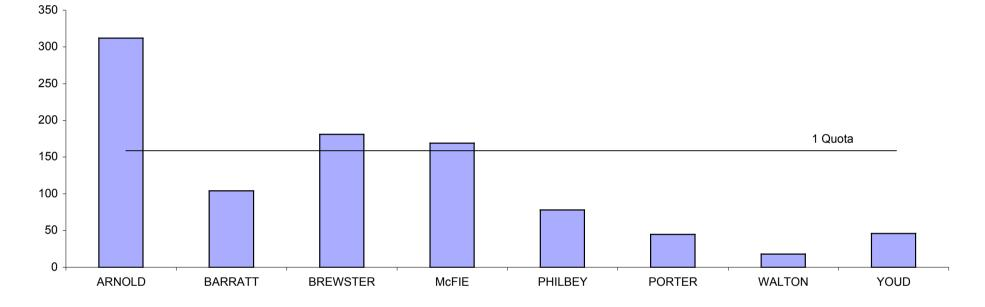
	Mayor			Councillors	
*	ARNOLD, Charles Stuart	Nugara		ARNOLD, Charles Stuart*	Nugara
	BREWSTER, David*	Currie	★	BARRATT, Greg*	Pegarah
			★	BREWSTER, David*	Currie
			★	McFIE, Duncan	Currie
*	Deputy Mayor			PHILBEY, Vernon*	Lymwood
		egarah		PORTER, Chris	Pegarah
				WALTON, Kathleen	Grassy
	★ denotes elected candidate * denotes seeking re-election			YOUD, Peter Mervyn	Currie

King Island Councillors following the 2005 elections

Mayor

9 Councillors

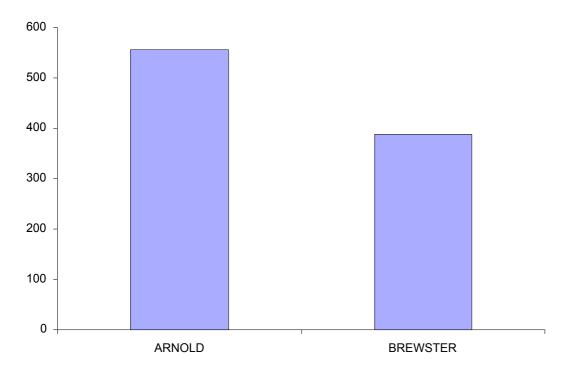
term ends 2007	term ends 2009	term ends 2007	
ARNOLD, Charles Stuart	ARNOLD, Charles Stuart	GRAHAM, Neil	
Deputy Mayor	BREWSTER, David	GRAHAM, Stephanie	
term ends 2007	McFIE, Duncan	BREWSTER, John H	
BARRATT, Greg	BARRATT, Greg	CONLEY, Royce	
	PHILBEY, Vernon		



King Island Councillor 2005 First Preferences

King Island Council

Polling closed at 10am 25 October 2005		5	Electors enrolled: 1247		I	Declarations rejected: 28		Ballot paper adjustment: 0			Formal Votes: 953		
Number to be elected: 5 Declarations returned: 984			I	Declarations admitted: 956			Total ballot papers: 956			Informal ballot papers: 3			
Returning Officer: Mr David Molnar Response: 78.91%			I	Rejection rate: 2.85%						Informality rate: 0.31%			
												Quota = 159	9
	_	⊳			Candio		P	5	~				
		ARNOLD	ARF	REV	McFIE	PHILBEY	PORTER	AL.	YOUD		Loss (Gain)	-	
		bb	BARRATT	BREWSTE	111	ΞEΥ	ĒR	WALTON	0	Exhausted	by Fraction	I otal Votes	Remarks
	_		-										
Count 1	Total	312.00	104.00	181.00	169.00	78.00	45.00	18.00	46.00	0.00	0.00		
	Progress Totals	312.00	104.00	181.00	169.00	78.00	45.00	18.00	46.00	0.00	0.00	953.00	ARNOLD elected 1, BREWSTER elected 2, McFIE elected 3
Count 2	Votes Transferred	- 153.00	49.03			47.07	26.48	12.25	18.14	0.00	0.03		ARNOLD's surplus distributed
	Progress Totals	159.00	153.03	181.00	169.00	125.07	71.48	30.25	64.14	0.00	0.03	953.00	
Count 3	Votes Transferred		8.75	- 22.00		6.44	2.43	1.82	2.55	0.00	0.01		BREWSTER's surplus distributed
	Progress Totals	159.00	161.78	159.00	169.00	131.51	73.91	32.07	66.69	0.00	0.04	953.00	BARRATT elected 4
Count 4	Votes Transferred				- 10.00	4.91	2.07	1.71	1.30	0.00	0.01		McFIE's surplus distributed
	Progress Totals	159.00	161.78	159.00	159.00	136.42	75.98	33.78	67.99	0.00	0.05	953.00	
Count 5	Votes Transferred		- 2.78			1.96	0.30	0.07	0.42	0.00	0.03		BARRATT's surplus distributed
	Progress Totals	159.00	159.00	159.00	159.00	138.38	76.28	33.85	68.41	0.00	0.08	953.00	WALTON excluded
Count 6 to 10	Votes Transferred					14.04	12.45	- 33.85	6.79	0.54	0.03		WALTON's votes distributed
	Progress Totals	159.00	159.00	159.00	159.00	152.42	88.73	0.00	75.20	0.54	0.11	953.00	WALTON fully excluded, YOUD excluded
Count 11	Votes Transferred					34.00	15.00		- 50.00	1.00	0.00		YOUD's votes distributed
	Progress Totals	159.00	159.00	159.00	159.00	186.42	103.73		25.20	1.54	0.11	953.00	PHILBEY elected 5, YOUD partially excluded




King Island Mayor 2005 First Preferences

King Island Council

Polling closed at 10am 25 October 2005 Returning Officer: Mr David Molnar

Mayor

Declarations admitted: 956 Ballot paper adjustment: 0 Total ballot papers: 956 Formal Votes: 944 Informal ballot papers: 12 Informality rate: 1.26%



King Island Deputy Mayor— Greg Barratt Elected unopposed